2019 M

Coyote Run Park

5051 A St, Greeley, CO 80634

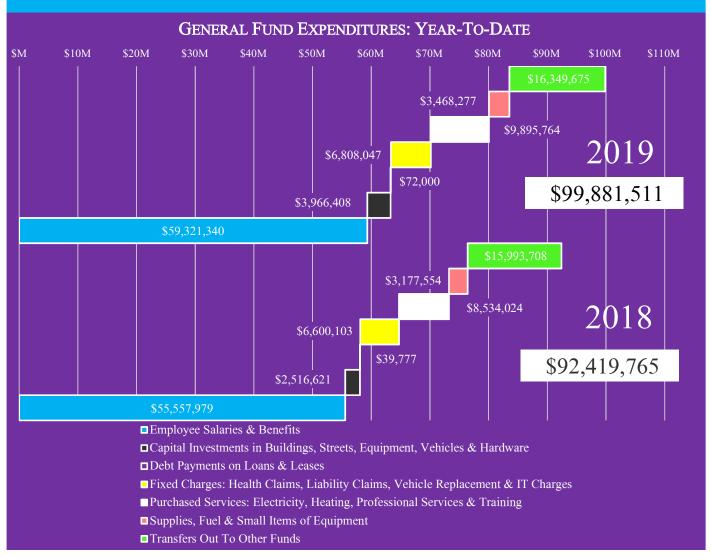


Monthly
Financial
Highlights

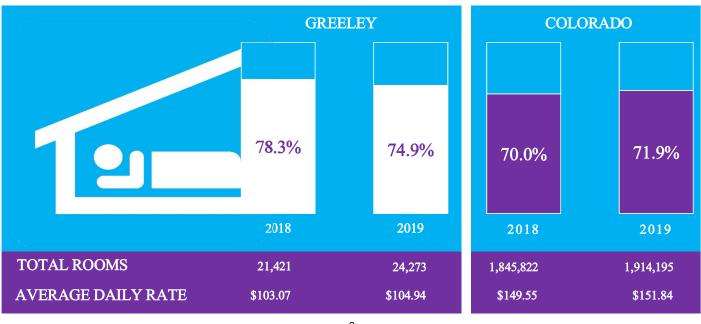


Year-To-Date HIGHLIGHTS				Y	TD 2018 2019	2019 Budget Variance			
Sales Tax						7.4%		5	.5%
Food Tax						0.5%	_	-1	.5%
Building Use					-	1.1%		31	.7%
General Fund Revenues					<u> </u>	8.9%			.4%
*Total Operating Revenues						1.2%			.5%
General Fund Expenditures						8.1%			.6%
*Total Operating Expenditures						0.3%	_		.6%
	thly & Y						a o n s		• • • • • • • • • • • • • • • • • • • •
Mon		November 20		Variance	YTD 201		YTD 2019*	Vari	iance
General Fund Revenues	\$9,019,914	\$6,499,3	322	-27.9%	\$91,779		\$99,902,079	_	8.9%
General Fund Expenses	\$6,822,049	\$7,209,8	891	5.7%	\$92,419	,765	\$99,881,511	•	8.1%
Total Revenues*	\$77,459,836	\$15,359,0)38 ~	-80.2%	\$279,903	,325	\$228,566,831	· -	18.3%
Total Expenditures*	\$16,919,457	\$18,999,1	.42	12.3%	\$234,328	,711	\$244,884,173	•	4.5%
GENERAL FUND EXPENDITURES \$150 \$100 \$50 \$100 \$200							\$300		
\$92.4 Million	16.0 \$73.9	\$2.5	2018	\$77.5		9	\$156.8 \$2	34.3 Mil	lion
\$99.9 Million \$16	.3 \$79.6	\$4.0	2019	\$71.9			\$173.0	\$244.9 M	Iillion
GENERAL FUND REVENUES S150 CITYWIDE REVENUES* \$100 \$200 \$300									
\$91.8 Million	\$51.0	\$40.8	2018	\$45.4			\$234.5	279.9 Mil	llion
\$99.9 Million	\$56.6	\$43.3	2019	\$43.9	.9 \$184.7 \$228.6 Million				
Transfers Operating Capital									
*Total revenues and expenditu	res exclude transfers b	etween funds							

HIGHLIGHTS CONTINUED

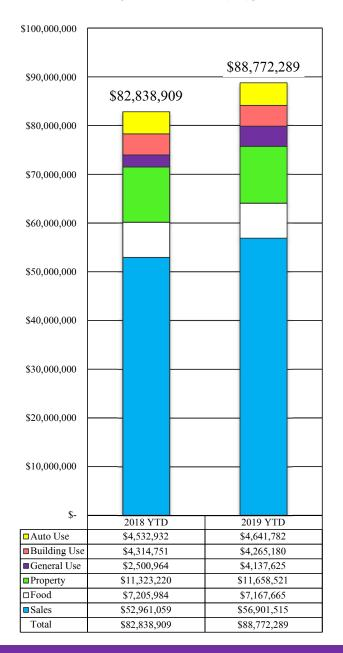


LODGING OCCUPANCY MONTH OF OCTOBER



HIGHLIGHTS CONTINUED

YEAR-TO-DATE TAX REVENUE



Governmental accounting can at times be difficult to interpret because most (but not all) revenue is received one month after it is generated, while all expenses are recorded in the month they were incurred. The following report outlines Greeley's major revenue funds and details 2019 collections to date.

SALES TAX

Ten months of sales tax revenues have been collected comprising 48% of the General Fund's total revenues. The General Fund's 2019 share of sales tax revenues totaled \$41.5 million (62.5%) of the 2019 revised annual budget estimate of \$48.6 million. 2019 budgeted General Fund sales tax revenue is 2.7% higher than 2018 actuals. Sales tax revenue designated for the General Fund has increased 7.5% (\$2.9 million) from the correlating period in 2018.

USE TAXES

Ten months of auto and general use taxes and eleven months of building use tax have been received comprising 8.1% (\$8.4 million) of the General Fund revenue budget for 2019. General use tax revenue has increased 65.2% (\$1.2 million) as compared to 2018. The City levies a building use tax upon issuing a new building permit. Building use tax revenue has decreased -1.1% (-\$33,703) from 2018. Auto use tax revenue has increased 2.4% (\$79,140) from 2018.

FOOD TAX

Ten months of food tax revenue has been collected. Greeley's food tax finances a capital maintenance program for the repair of streets, buildings, parks, and other capital assets. This year, food tax revenue has slightly decreased by -0.5% (-\$33,224), and the City has collected \$6.2 million (78.2%) of the 2019 revised budget estimate of \$7.9 million.

PROPERTY TAX

Ten months of property taxes have been received with total year to date collections equating to \$11.6 million. Total collections for 2019 have exceed 2018 by 3.0% (\$335,302).

WATER & SEWER STATS*



Water Consumption (Million Gallons) Water Revenue (\$)

Sewer Flow (Million Gallons)

2018 YTD 2019 YTD 7,234

Variance YTD (320)

\$34.2 Million

\$1,963,920

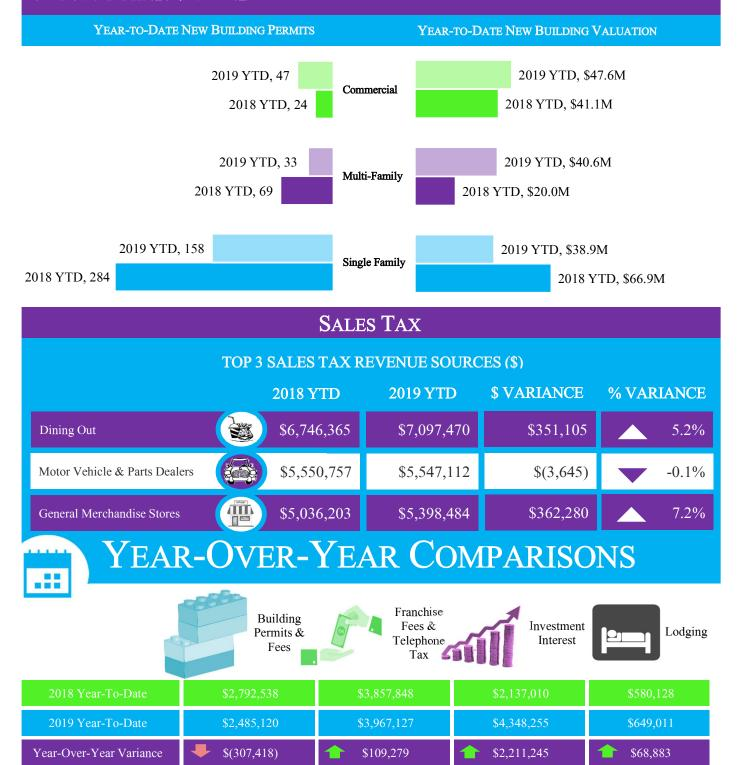
2,519

-73

*Water Reporting as of September 30, 2019; Sewer Reporting as of November 30, 2019

HIGHLIGHTS CONTINUED

NEW CONSTRUCTION BUILDING PERMITS: As of November 30, 2019, new single family, multi-family and commercial building permit valuations have totaled \$127.0 million, compared to \$127.0 million in 2018, a -0.7% decrease. This year 47 new commercial construction permits have been issued totaling \$47.6 million in valuation, compared to 24 permits in the correlating period from 2018 with a valuation of \$41.1 million.





Greeley City Council

Mayor John Gates
Ward I: Tommy Butler
Ward II: Brett Payton
Ward III: Michael Fitzsimmons

Ward IV: Dale Hall At Large: Kristin Zasada At Large: Ed Clark

> Finance Department 1000 10th Street Greeley CO 80631 greeleygov.com/government/finance 970-350-9731

Prepared By: Robert Miller Budget and Compliance Manager

> Benjamin Alexander Financial Analyst